

Lebanon City Schools

Grades 3-5 Fall 2023 Survey





Summary

Topic Description	Results	Benchmark
Emotion Regulation How well students regulate their emotions.	43%	20th - 39th percentile compared to others nationally
Grit How well students are able to persevere through setbacks to achieve important long-term goals.	55%	20th - 39th percentile compared to others nationally
Growth Mindset Student perceptions of whether they have the potential to change those factors that are central to their performance in school.	55% ▼5 since last survey	60th - 79th percentile compared to others nationally
Supportive Relationships How supported students feel through their relationships with friends, family, and adults at school.	91%	80th - 99th percentile compared to others nationally

1,013 responses





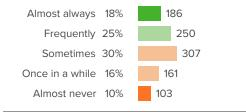
Emotion Regulation

Your average

1,013 responses

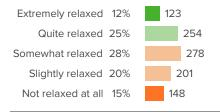
How did people respond?

Q.1: How often are you able to pull yourself out of a bad mood?



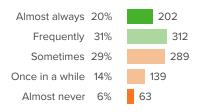
Favorable: 43%

Q.2: When everybody around you gets angry, how relaxed can you stay?



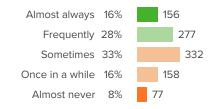
Favorable: 38%

Q.3: How often are you able to control your emotions when you need to?



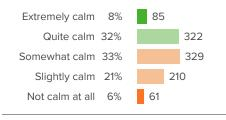
Favorable: 51%

Q.4: Once you get upset, how often can you get yourself to relax?



Favorable: 43%

Q.5: When things go wrong for you, how calm are you able to stay?



Favorable: 40%



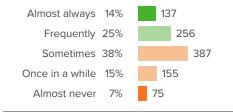
Grit

Your average

1,013 responses

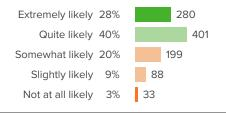
How did people respond?

Q.1: How often do you stay focused on the same goal for more than 3 months at a time?



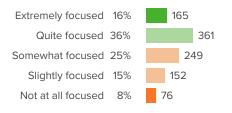
Favorable: 39%

Q.2: If you fail at an important goal, how likely are you to try again?



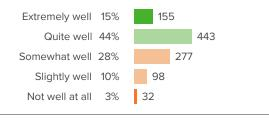
Favorable: 68%

Q.3: When you are working on a project that matters a lot to you, how focused can you stay when there are lots of distractions?



Favorable: 52%

Q.4: If you have a problem while working towards an important goal, how well can you keep working?



Favorable: 60%

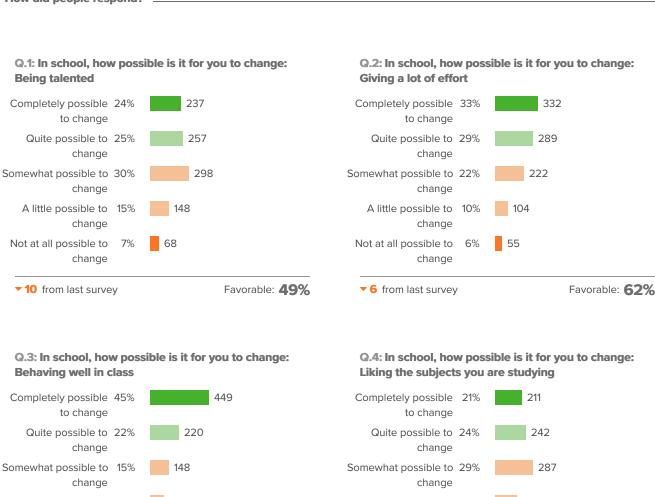




Growth Mindset

Your average Change since last survey 1,013 responses

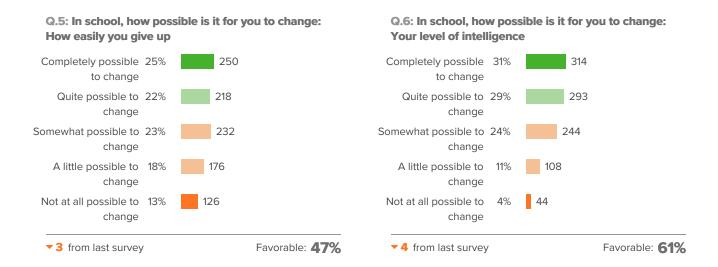
How did people respond?















Supportive Relationships

Your average 1,013 responses

How did people respond?

Q.1: Do you have a teacher or other adult from school who you can count on to help you, no matter what?



Favorable: 90%

Q.2: Do you have a family member or other adult outside of school who you can count on to help you, no matter what?



Favorable: 94%

Q.3: Do you have a friend from school who you can count on to help you, no matter what?



Favorable: 88%